Monthly Economic Briefing

Economic, Banking, and Industry Research - BCA Group



FX Reserves:

Under pressure, fork in the road for BI?

Elbert Timothy Lasiman Bai Economist/Analyst Ser

Barra Kukuh Mamia Senior Economist

05 Apr 2024

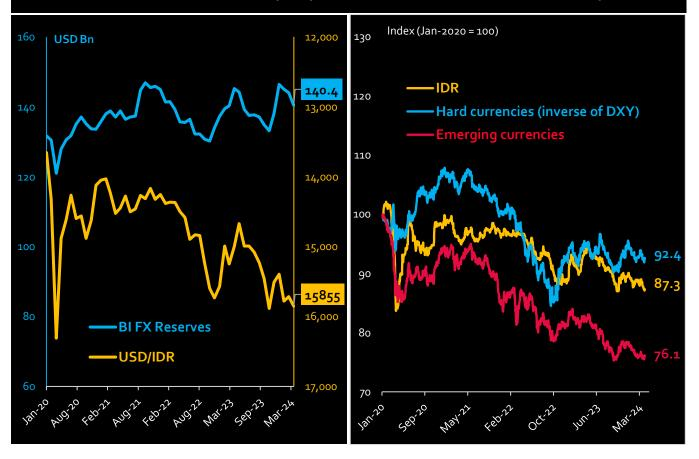
Executive Summary

- Bank Indonesia's FX reserves declined sharply by USD 3.6 Bn to USD 140.4 Bn in March 2024 due to ongoing pressure on the rupiah.
- The depreciation in the rupiah is caused by global factors, mainly the waning expectation of Fed rate cuts and the depreciation in both Yuan and Yen. This results in outflows, especially in the bond market. In addition, the pressure on the rupiah also comes from the increased FX demand from the domestic economy.
- BI is still quite likely to hold the interest rate in April and continue FX interventions, but there might be a rate hike with more KLM incentives at some point in the upcoming months, with the incentives offsetting the hawkish move with pro-growth policy.
- Bank Indonesia's FX reserves stood at USD 140.4 Bn in March 2024, a sharp decline of USD 3.6 Bn from the previous month. This comes as little surprise given the pressure on the Rupiah during March, which continues into the first week of April and at times threatens to cross the round-number psychological threshold of 16,000. The decline, as such, reflected a heavy use of FX interventions by BI.
- The root causes of the Rupiah's weakness are mostly global. Expectations of Fed rate cuts are fading fast, especially as the recent oil price spike (and overall robust data from the US) finally convince the market that moderately-high inflation could be more persistent than it had expected earlier.
- This has pushed the Dollar index upwards, especially against Asian currencies. The BoJ's exit
 from negative interest rate policy has failed to stem Yen depreciation, while the Yuan spot
 rate has been weakening vis-à-vis the PBoC's fixing rate. As these two "anchor currencies"
 go, so does other Asian currencies and the outlook for Rupiah, accordingly, could get worse
 before it gets better.
- We can see, for instance, how Indonesia saw a whopping USD 1.3 Bn outflows from sovereign bonds in March, in addition to around IDR 5 Tn (~USD 0.3 Bn) of foreign exit from SRBI. Stocks saw rather healthy-looking inflows at USD 0.5 Bn throughout March, but we need to keep in mind that foreign flows have been moving in the opposite direction more recently especially after dismal earning reports for Q4-23.
- This external pressure is compounded by an apparent increase in FX demand by the domestic economy. Banks' placement at BI (see Panel 2) declined by USD 2 Bn, and unlike the

previous month – this is not simply a case of banks shifting towards SVBI/SUVBI. Instead, there seems to be a genuine shift in banks' allocation of its FX liquidity, from BI to loans, as corporations face greater FX needs. This may reflect a (probably temporary) spike in imports, driven by heightened consumption during Ramadan/Lebaran, but it can also reflect a gaping gap between declining FX earnings and continued appetite to invest in certain sectors (energy/commodities and government/SOE-related areas).

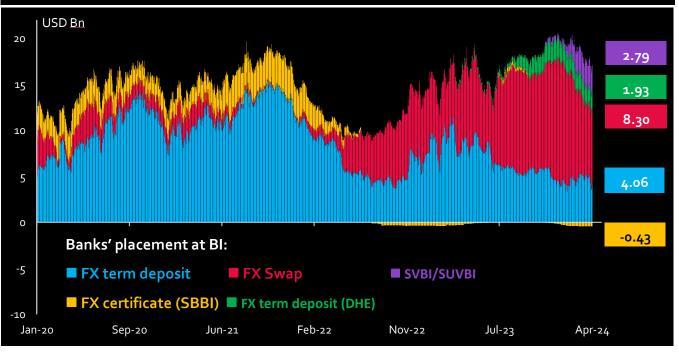
- Does the situation, then, warrant another hike by BI? Or should it continue to rely more on intervention or, even, let the Rupiah depreciate and let go of the 16,000 threshold? In our view, the last option may not be as bad as it sounds. Keep in mind that while weakening, the Rupiah remains stronger than most EM currencies amid the present Fed rate hike cycle, and particularly compared to our Asian trading partners. The robust import growth may be a sign that Indonesia needs a slightly weaker currency, in order to restore its previously-hefty trade surplus.
- Meanwhile, the efficacy of BI's interventions depends in part on the adequacy of its reserves versus potential short-term outflows. For the past few months and even after the sharp increase in FX reserves in Dec-23 this ratio has been quite low (see Panel 5), which could be a sign that further intervention may only further undercut the "deterrent effect" of BI's interventions in the first place.
- Still, we may recall that when BI made its surprise hike in October, the Rupiah also nearly breached 16,000 but FX reserves were just under USD 135 Bn. This latter number may well reflect BI's internal guidance (or its tolerance level) before undertaking another rate hike. We also need to keep in mind recent fears about slowing consumption which, we argued, mostly reflects weaker "animal spirit" among high-income households which might render BI more reluctant to hike lest it further undermines growth.
- One could argue, however, that BI's plan to broaden its macroprudential incentives (KLM) would dovetail nicely with a rate hike providing one dovish move for domestic lending to offset its hawkish move with respect to the capital market. So while our base case for April remains that BI would stay put and continue FX interventions, we would not be surprised if it goes for the "rate hike + more KLM incentives" combo at some point in the upcoming months.

Panel 1. FX reserves declined, partly due to BI intervention to stabilize the Rupiah



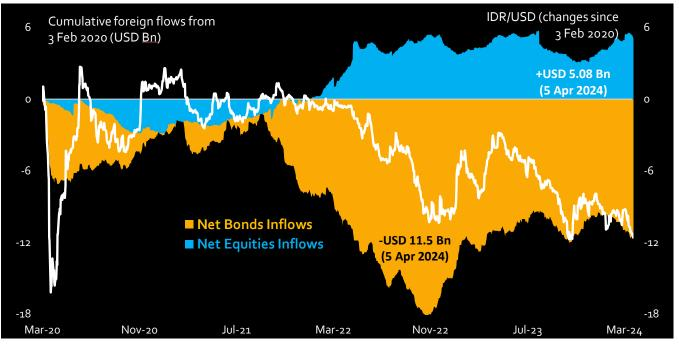
Source: Bloomberg

Panel 2. A big decline in the banks' placement at BI may be an indication of a need of FX loans for corporations



Source: BI

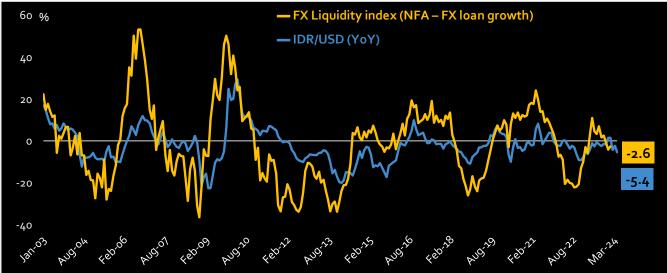
Panel 3. Bond market suffered from outflows due to a gradual shift on future rate outlook



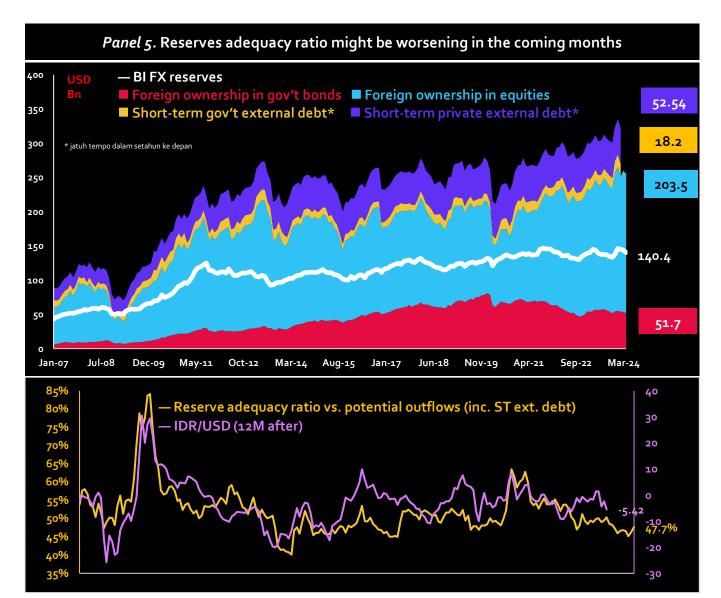
Source: Bloomberg

Panel 4. Demand for FX liquidity is picking up in recent months



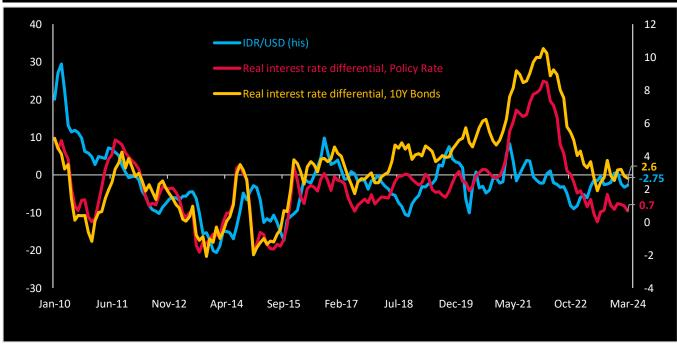


Source: BI, Bloomberg



Source: BI, Bloomberg

Panel 6. Narrowing real rate differentials outlook might add another pressure on the Rupiah



Source: Bloomberg

Selected Macroeconomic Indicators

Key Policy Rates	Rate (%)	Last Change	Real Rate (%)	Trade & Commodities	4-Apr	-1 mth	Chg (%)
US	5.50	Dec-23	2.30	Baltic Dry Index	1,669.0	2,297.0	-27.3
UK	5.25	Dec-23	1.85	S&P GSCI Index	599.2	561.2	6.8
EU	4.50	Dec-23	2.10	2.10 Oil (Brent, \$/brl)		82.8	9.5
Japan	-0.10	Jan-16	-2.90	2.90 Coal (\$/MT)		138.9	-6.2
China (lending)	2.50	Dec-23	3.65	3.65 Gas (\$/MMBtu)		1.48	20.3
Korea	3.50	Nov-23	0.40	Gold (\$/oz.)	2,290.9	2,114.5	8.3
India	6.50	Dec-23	1.41	Copper (\$/MT)	9,242.1	8,455.9	9.3
Indonesia	6.00	Nov-23	2.95	Nickel (\$/MT)	17,543.4	17,713.5	-1.0
Money Mkt Rates	4-Apr	-1 mth	Chg	CPO (\$/MT)	952.3	852.9	11.7
Money Mkt Kates	T-Api	-1 111(11	(bps)	Rubber (\$/kg)	1.61	1.60	0.6
SPN (1M)	5.88	5.80	7.6	External Sector	Feb	Jan	Chg (%)
SUN (10Y)	6.67	6.63	3.5	External Sector			
INDONIA (O/N, Rp)	5.85	5.95	-10.2	Export (\$ bn)	19.31	20.49	-5.79
JIBOR 1M (Rp)	6.65	6.64	0.9	Import (\$ bn)	18.44	18.49	-0.29
Bank Rates (Rp)	Dec	Nov	Chg (bps)	Trade bal. (\$ bn)	0.87	2.00	-56.64
Lending (WC)	8.86	8.91	-4.93	Central bank reserves (\$ bn)*	144.0	145.1	-0.70
Deposit 1M	4.76	4.52	24.61	(1 ·)			
Savings	0.69	0.67	1.94	Prompt Indicators	Feb	Jan	Nov
Currency/USD	4-Apr	-1 mth	Chg (%)	Consumer confidence index (CCI)	123.1	125.0	123.6
UK Pound	0.791	0.788	-0.39	Car sales (%YoY)	-18.8	-26.1	-7.5
Euro	0.923	0.921	-0.18	,			
Japanese Yen	151.3	150.5	-0.54	Motorcycle sales	-2.9	-3.7	-2.8
Chinese RMB	7.233	7.199	-0.47	(%YoY)			
Indonesia Rupiah	15,893	15,740	-0.96		Feb	Jan	Chg (bps)
Capital Mkt	4-Apr	-1 mth	Chg (%)	Manufacturing PMI			
JCI	7,254.4	7,276.7	-0.31	USA	52.2	50.7	150
DJIA	38,597.0	38,989.8	-1.01	Eurozone	46.5	46.6	-10
FTSE	7,975.9	7,640.3	4.39	Japan	47.2	48.0	-80
Nikkei 225	39,773.1	40,109.2	-0.84	China	50.9	50.8	10
Hang Seng	16,725.1	16,596.0	0.78	Korea	50.7	51.2	-50
Foreign portfolio ownership (Rp Tn)	Mar	Feb	Chg (Rp Tn)	Indonesia	52.7	52.9	-20
Stock	3,226.6	3,236.2	-9.67				
Govt. Bond	810.7	837.1	-26.42				
Corp. Bond	9.4	9.5	-0.10				

Source: Bloomberg, BI, BPS

Notes:

^{***}For PMI, >50 indicates economic expansion, <50 otherwise



Scan for the link to our report depository or **click**:

https://s.id/BCA_REI

^{*}Data from earlier period

^{**}For changes in currency: Black indicates appreciation against USD, Red otherwise

Indonesia - Economic Indicators Projection

	2019	2020	2021	2022	2023	2024E
Gross Domestic Product (% YoY)	5.0	-2.1	3.7	5.3	5.0	5.0
GDP per Capita (US\$)	4175	3912	4350	4784	4920	5149
Consumer Price Index Inflation (% YoY)	2.7	1.7	1.9	5.5	2.6	3.2
BI 7 day Repo Rate (%)	5.00	3.75	3.50	5.50	6.00	5.50
USD/IDR Exchange Rate (end of year)**	13,866	14,050	14,262	15,568	15,397	16,119
Trade Balance (US\$ billion)	-3.2	21.7	35.3	54.5	37.0	32.6
Current Account Balance (% GDP)	-2.7	-0.4	0.3	1.0	-0.1	-0.5

^{**} Estimation of Rupiah's fundamental exchange rate

Economic, Banking & Industry Research Team

David E.Sumual

Chief Economist david_sumual@bca.co.id +6221 2358 8000 Ext:1051352

Victor George Petrus Matindas

Senior Economist victor_matindas@bca.co.id +6221 2358 8000 Ext: 1058408

Keely Julia Hasim

Economist / Analyst keely_hasim@bca.co.id +6221 2358 8000 Ext: 1071535

Aldi Rizaldi

Research Assistant aldi_yanto@bca.co.id +6221 2358 8000 Ext: 1020451

Agus Salim Hardjodinoto

Head of Industry and Regional Research agus_lim@bca.co.id +6221 2358 8000 Ext: 1005314

Gabriella Yolivia

Industry Analyst gabriella_yolivia@bca.co.id +6221 2358 8000 Ext: 1063933

Elbert Timothy Lasiman

Economist / Analyst Elbert_lasiman@bca.co.id +6221 2358 8000 Ext: 1007431

Fikri Adam Zaqi

Research Assistant Fikri_zaqi@bca.co.id +6221 2358 8000 Ext: 20378

Barra Kukuh Mamia

Senior Economist barra_mamia@bca.co.id +6221 2358 8000 Ext: 1053819

Lazuardin Thariq Hamzah

Economist / Analyst lazuardin_hamzah@bca.co.id +6221 2358 8000 Ext: 1071724

Thierris Nora Kusuma

Economist / Analyst thierris_kusuma@bca.co.id +6221 2358 8000 Ext: 1071930

PT Bank Central Asia Tbk

Economic, Banking & Industry Research of BCA Group

20th Grand Indonesia, Menara BCA Jl. M.H Thamrin No. 1, Jakarta 10310, Indonesia Ph: (62-21) 2358-8000 Fax: (62-21) 2358-8343

DISCLAIMER

This report is for information only, and is not intended as an offer or solicitation with respect to the purchase or sale of a security. We deem that the information contained in this report has been taken from sources which we deem reliable. However, we do not guarantee their accuracy, and any such information may be incomplete or condensed. None of PT. Bank Central Asia Tbk, and/or its affiliated companies and/or their respective employees and/or agents makes any representation or warranty (express or implied) or accepts any responsibility or liability as to, or in relation to, the accuracy or completeness of the information and opinions contained in this report or as to any information contained in this report or any other such information or opinions remaining unchanged after the issue thereof. The Company, or any of its related companies or any individuals connected with the group accepts no liability for any direct, special, indirect, consequential, incidental damages or any other loss or damages of any kind arising from any use of the information herein (including any error, omission or misstatement herein, negligent or otherwise) or further communication thereof, even if the Company or any other person has been advised of the possibility thereof. Opinion expressed is the analysts' current personal views as of the date appearing on this material only, and subject to change without notice. It is intended for the use by recipient only and may not be reproduced or copied/photocopied or duplicated or made available in any form, by any means, or redist ted to others without written permission of PT Bank Central Asia Tbk.

All opinions and estimates included in this report are based on certain assumptions. Actual results may differ materially. In considering any investments you should make your own independent assessment and seek your own professional financial and legal advice. For further information please contact: (62-21) 2358 8000, Ext: 1020451 or fax to: (62-21) 2358 8343 or email: aldi yanto@gmail.com