Economic, Banking, and Industry Research - BCA Group



CPI: The stars aligned yet again

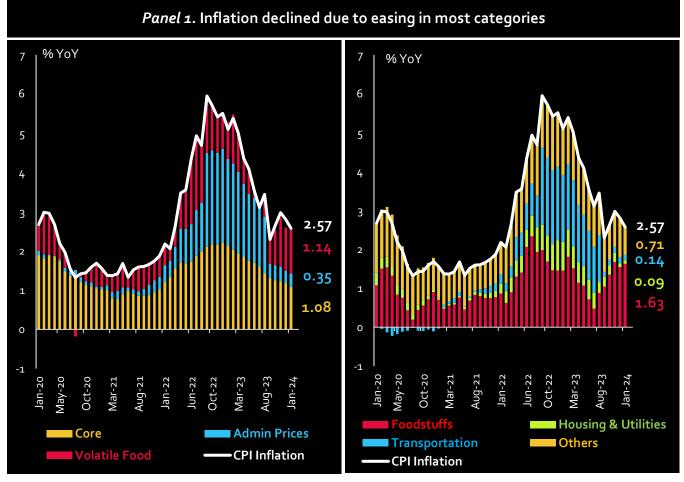
Elbert Timothy Lasiman Economist/Analyst Barra Kukuh Mamia Senior Economist 01 Feb 2024

Executive Summary

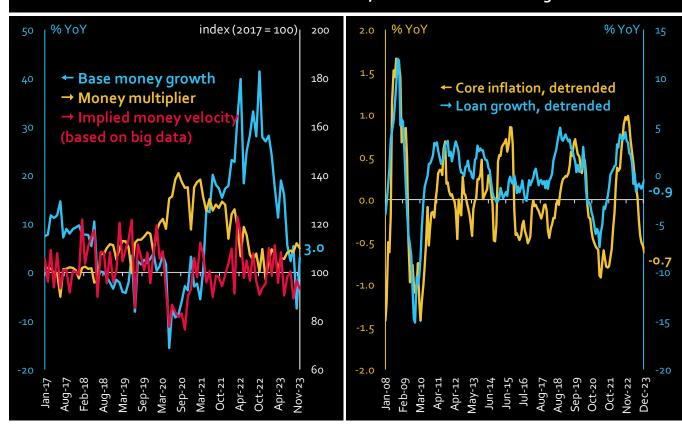
- Indonesia inflation decreases to 2.57% YoY in Jan-24 (0.04% MoM), down from the previously revised up 2.81% YoY. The decline comes from the lower non-subsidized fuel price, controlled food inflation due to the election effect, and the ongoing disinflationary trend in core inflation.
- The weak core inflation may help purchasing power and may not be a sign of slower demand.
- However, several risks, including the rise of oil prices, El Nino, and a slower global disinflation, may affect all categories (admin prices, volatile food, and core inflation).
- Indonesia's inflation has experienced a significant decrease, recording 2.57% YoY in Jan-24, down from the previously revised up 2.81% YoY, with a shy monthly change of just 0.04% MoM. This adjustment is attributed to changes in the base year (from 2018 to 2022) and the weight of the inflation basket. Due to the new base year lacking comparisons with previous months (except for the headline number), we will primarily present the figure in MoM terms.
- Administered prices and volatile food are the factors dragging inflation down. Administered price entered the deflation zone at -0.48% MoM due to lower prices on non-subsidized fuel (Pertamax, Pertamax Turbo, Dexlite). The easing of oil prices around the year-end may have contributed to the decline in fuel prices. This, combined with normalization after a high-demand season, also results in cheaper airline prices.
- In the foodstuffs category, red chili prices eased after peaking last month, following the usual seasonal trend. Rice prices are more under control, gaining only 2% MoM. The overall 0.01% MoM increase in the volatile food category is still closely related to the election effect and government programs such as social assistance, SPHP, rice imports, and Bapanas' rice distribution.
- Core inflation remains slower than the previous month 1.68% YoY in Jan-24 (1.80% YoY in Dec-23 with the older base year). Another disinflation in core inflation is not surprising, as many countries are also still in a disinflationary trend. In addition, a relatively strong rupiah in November December may help further disinflation.
- Slower core inflation may point in two directions: either a worrying sign due to slower demand, or a good sign to help purchasing power. Our transactions data (BCA Intrabel) indicate the latter, showing solid growth of spending transactions volume, even higher than the transactions value growth.
- There is the possibility that global inflation will remain muted due to weak growth and low commodity prices, hence translating to lower Indonesia inflation. However, we maintain our

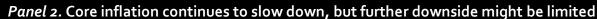
view of a possibility of inflation exceeding 3% YoY due to several risks, some of which could arise relatively early in the year.

- The earliest risk may come from the administered price, considering the oil price rose in January and already exceeded 80 USD/bbl. The tension in the Red Sea and the Middle East continues to escalate, pushing shipping costs and oil prices upward. This may retract the lower price of non-subsidized fuel. Then, volatile food comes next, as El Nino will affect crops that should be harvested in around March, coinciding with Ramadan.
- A more structural risk affects core inflation. There are already signs of slower global disinflation, especially in the US. In addition, Indonesia's imported WPI has been on an upward trend for the last 5 months (-1.93% YoY as of Nov-23), which may be attributed to a slower China's disinflationary effect. While China continues to stimulate its businesses, concerns about its property sector may impact the overall economy.
- Furthermore, the rapid depreciation of the rupiah this year will likely lead to delayed inflation effects due to higher import prices. The Fed also is likely to hold its interest rate for some time this year, adding more pressure to the rupiah. The last factor is the solid growth in loan numbers, as it will also push inflation.

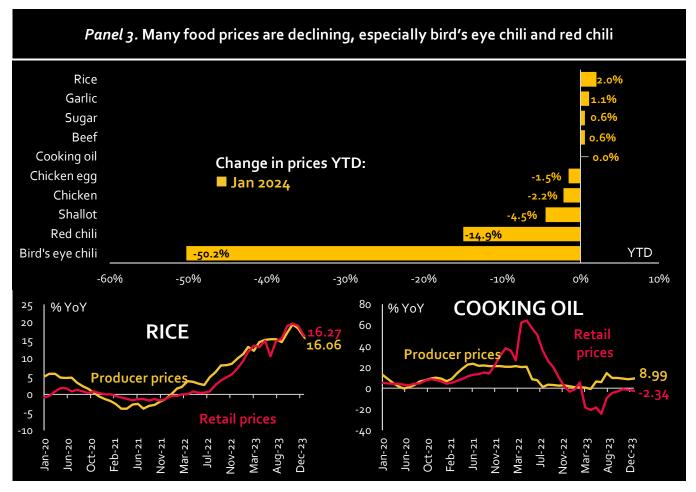




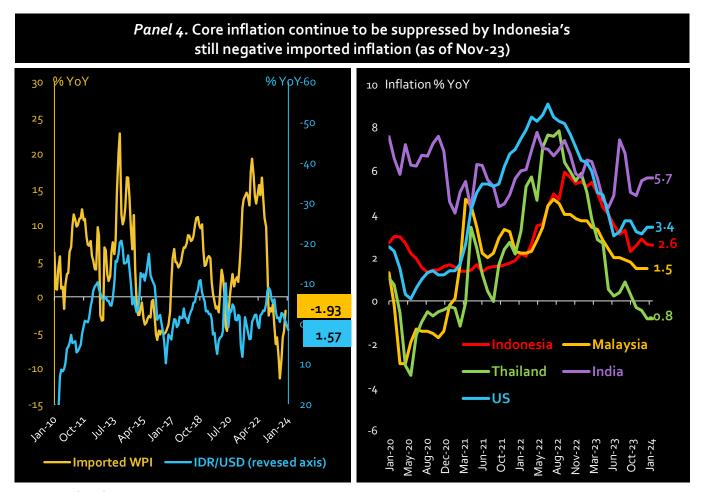




Source: BI, OJK, BCA big data, calculation by BCA Economic Research



Source: Ministry of Trade, BPS



Source: BI, Bloomberg

Selected Macroeconomic Indicators

Key Policy Rates	Rate (%)	Last Change	Real Rate (%)	Trade & Commodities	31-Jan	-1 mth	Chg (%)
US	5.50	Dec-23	2.10	Baltic Dry Index	1,398.0	2,094.0	-33.2
UK	5.25	Dec-23	1.25	S&P GSCI Index	555.1	535.6	3.6
EU	4.50	Dec-23	1.70	Oil (Brent, \$/brl)	81.7	77.0	6.1
Japan	-0.10	Jan-16	-2.70	Coal (\$/MT)	118.1	132.0	-10.5
China (lending)	2.50	Dec-23	4.65	Gas (\$/MMBtu)	2.19	2.58	-15.1
Korea	3.50	Nov-23	0.30	Gold (\$/oz.)	2,039.5	2,063.0	-1.1
India	6.50	Dec-23	0.81	0.81 Copper (\$/MT)		8,463.9	0.4
Indonesia	6.00	Nov-23	3.43	Nickel (\$/MT)	16,013.0	16,375.0	-2.2
Manau Mit Datas		4	Chg	CPO (\$/MT)	810.6	802.7	1.0
Money Mkt Rates	31-Jan	-1 mth	(bps)	Rubber (\$/kg)	1.52	1.53	-0.7
SPN (1M)	5.88	5.80	7.6	External Castor	Dec	Nov	Chg (%)
SUN (10Y)	6.57	6.45	11.8	External Sector			
INDONIA (O/N, Rp)	5.81	5.88	-7.7	Export (\$ bn)	22.41	22.00	1.89
JIBOR 1M (Rp)	6.64	6.65	-1.1	Import (\$ bn)	19.11	19.59	-2.45
Bank Rates (Rp)	Nov	Oct	Chg (bps)	Trade bal. (\$ bn)	3.31	2.41	37.13
				Central bank reserves	146.4	138.1	6.01
Lending (WC)	8.91	9.05	-13.89	(\$ bn)*		150.1	
Deposit 1M	4.52	4.43	8.25	Prompt Indicators	Dec	Nov	Oct
Savings	0.67	0.67	0.34				
Currency/USD	31-Jan	-1 mth	Chg (%)	Consumer confidence index (CCI)	123.8	123.6	124.3
UK Pound	0.788	0.785	-0.34	Car sales (%YoY)	-19.1 -11.6	-7.5 -2.8	-13.8 -4.0
Euro	0.924	0.906	-2.00				
Japanese Yen	146.9	141.0	-4.00	Motorcycle sales			
Chinese RMB	7.169	7.100	-0.96	(%YoY)			
Indonesia Rupiah	15,780	15,397	-2.43			Nov	Chg (bps)
Capital Mkt	31-Jan	-1 mth	Chg (%)	Manufacturing PMI	Dec		
JCI	7,207.9	7,272.8	-0.89	USA	47.4	46.7	70
DJIA	38,150.3	37,689.5	1.22	1.22 Eurozone		44.2	20
FTSE	7,630.6	7,733.2	-1.33	Japan	47.9	48.3	-40
Nikkei 225	36,286.7	33,464.2	8.43	China	50.8	50.7	10
Hang Seng	15,485.1	17,047.4	-9.16	-9.16 Korea		50.0	-10
Foreign portfolio ownership (Rp Tn)	Dec	Nov	Chg (Rp Tn)	Indonesia	52.2	51.7	50
Stock	3,226.3	3,136.1	90.27				
Govt. Bond	841.0	833.9	7.17				
Corp. Bond	10.6	11.2	-0.59				

Source: Bloomberg, BI, BPS

Notes:

*Data from earlier period

**For changes in currency: Black indicates appreciation against USD, Red otherwise

***For PMI, >50 indicates economic expansion, <50 otherwise



Scan for the link to our report depository or click:

https://s.id/BCA_REI

Indonesia – Economic Indicators Projection

	2019	2020	2021	2022	2023E	2024E
Gross Domestic Product (% YoY)	5.0	-2.1	3.7	5.3	5.1	5.0
GDP per Capita (US\$)	4175	3912	4350	4784	4982	5149
Consumer Price Index Inflation (% YoY)	2.7	1.7	1.9	5.5	2.6*	3.2
BI 7 day Repo Rate (%)	5.00	3.75	3.50	5.50	6.00*	5.50
USD/IDR Exchange Rate (end of year)**	13,866	14,050	14,262	15,568	15,397*	16.037
Trade Balance (US\$ billion)	-3.2	21.7	35.3	54.5	37.0*	32.6
Current Account Balance (% GDP)	-2.7	-0.4	0.3	1.0	0.1	-0.5

* Actual Number

** Estimation of Rupiah's fundamental exchange rate

Economic, Banking & Industry Research Team

David E.Sumual Chief Economist david_sumual@bca.co.id +6221 2358 8000 Ext:1051352

Victor George Petrus Matindas Senior Economist victor_matindas@bca.co.id +6221 2358 8000 Ext: 1058408

Keely Julia Hasim

Economist / Analyst keely_hasim@bca.co.id +6221 2358 8000 Ext: 1071535

Aldi Rizaldi Research Assistant aldi_yanto@bca.co.id +6221 2358 8000 Ext: 1020451 Agus Salim Hardjodinoto

Head of Industry and Regional Research agus_lim@bca.co.id +6221 2358 8000 Ext: 1005314

Gabriella Yolivia Industry Analyst gabriella_yolivia@bca.co.id +6221 2358 8000 Ext: 1063933

Elbert Timothy Lasiman

Economist / Analyst elbert_lasiman@bca.co.id +6221 2358 8000 Ext: 1074310

Fikri Adam Zaqi

Research Assistant fikri_zaqi@bca.co.id +6221 2358 8000 Ext: 20378 Barra Kukuh Mamia

Senior Economist barra_mamia@bca.co.id +6221 2358 8000 Ext: 1053819

Lazuardin Thariq Hamzah Economist / Analyst lazuardin_hamzah@bca.co.id +6221 2358 8000 Ext: 1071724

Thierris Nora Kusuma

Economist / Analyst thierris_kusuma@bca.co.id +6221 2358 8000 Ext: 1071930

PT Bank Central Asia Tbk

Economic, Banking & Industry Research of BCA Group

20th Grand Indonesia, Menara BCA Jl. M.H Thamrin No. 1, Jakarta 10310, Indonesia Ph : (62-21) 2358-8000 Fax : (62-21) 2358-8343

DISCLAIMER

This report is for information only, and is not intended as an offer or solicitation with respect to the purchase or sale of a security. We deem that the information contained in this report has been taken from sources which we deem reliable. However, we do not guarantee their accuracy, and any such information may be incomplete or condensed. None of PT. Bank Central Asia Tbk, and/or its affiliated companies and/or their respective employees and/or agents makes any representation or warranty (express or implied) or accepts any responsibility or liability as to, or in relation to, the accuracy or completeness of the information and opinions contained in this report or as to any information contained in this report or any other such information or opinions remaining unchanged after the issue thereof. The Company, or any of its related companies or any individuals connected with the group accepts no liability for any direct, special, indirect, consequential, incidental damages or any other loss or damages of any kind arising from any use of the information herein (including any error, omission or misstatement herein, negligent or otherwise) or further communication thereof, even if the Company or any other person has been advised of the possibility thereof. Opinion expressed is the analysts' current personal views as of the date appearing on this material only, and subject to change without notice. It is intended for the use by recipient only and may not be reproduced or copied/photocopied or duplicated or made available in any form, by any means, or redist ted to others without written permission of PT Bank Central Asia Tbk.

All opinions and estimates included in this report are based on certain assumptions. Actual results may differ materially. In considering any investments you should make your own independent assessment and seek your own professional financial and legal advice. For further information please contact: (62-21) 2358 8000, Ext: 1020451 or fax to: (62-21) 2358 8343 or email: <u>aldi yanto@bca.co.id</u>